Recording Staff Training in Bromcom

Welcome to the Webinar. The session will begin shortly.

Please ensure that you also have an audio connection either through a headset and microphone attached to your computer or by telephone to the published number.

You will join the session muted but there is a chat facility available where you can type questions.

This session will be recorded and shared with colleagues after the session. By attending you agree and accept you may be captured in the recording.





Welcome

Feel free to ask questions throughout either in the chat or put your hand up.

We will share these slides and the recording after the session.

There will be time to ask questions at the end of the session.





Why I decided to run this webinar

School Query

Confusion


Clarification

Sharing

Staff Training and SWC

- Reminder that recording staff training in Bromcom is optional
- It is not collected in School Workforce Census





Explanation

Training can be recorded in 3 different places.

It is up to the school to decide which is appropriate to use.

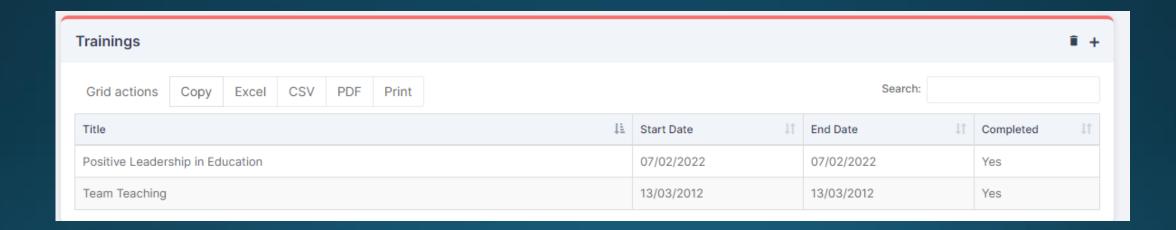
- 1. Qualifications > Trainings
- 2. Performance Management > CPD: In Service Training & Monitoring and Evaluation
- 3. Performance Management > CPD: Activities

3 different ways!

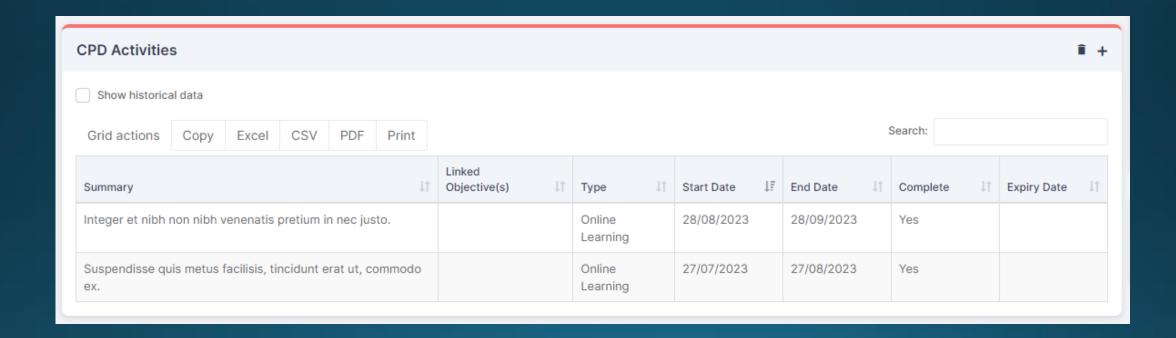
Training Items transferred from SIMS will show under

1. Qualifications > Training

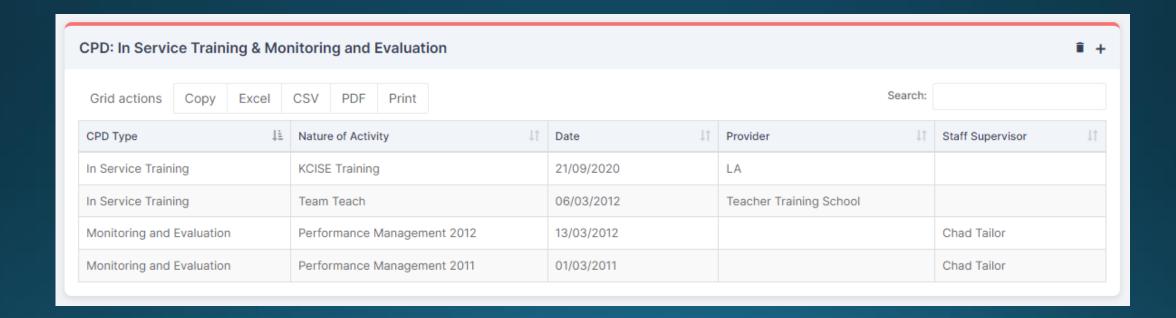
Qualifications > Trainings



Performance Management > CPD: Activities



Performance Management > CPD: In Service Training & Monitoring and Evaluation



Bulk Updating

Manual Data Export/Import

Data source = In Service Training

- Updates Performance Management

LET'S LOOKAT THE TRAINING DATA



THANKYOU